Stop-frame Animation

I have already learned:

- That portrait means upright
- That landscape means sideways
- That the subject should be in the middle of the photograph
- That I can retake the photo if it didn't come out right



KNOWLEDGE GEMS I am going to learn:



- To predict what an animation will look like
- To explain why little changes are needed in each frame
- To plan an animation using a storyboard that is achievable on screen
- To use onion-skinning to help make small changes in each frame
- To review a series of frames to check my work
- To evaluate and improve my animation

Outcome:

To plan and create a stop-motion animation which tells a story about Roman characters.

Q Careers in media ×




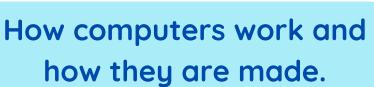
Stop-motion animator
Making movies by moving
objects like clay figures
little by little and taking
lots of pictures.



Vocabulary

animation	When lots of pictures are shown quickly one after another to make it look like something is moving
motion	The action of something moving from one place to another
frame	A single picture in a series that, when put together, creates the movement in an animation
storyboard	A plan made up of pictures that show what will happen step by step in your animation or movie
onion-skinning	A tool that shows see-through images of previous frames, helping you see how things are moving as you animate
edit	When you change or fix parts of your animation







How to use computers to create digital content.



How to be safe and responsible on computers.

Which strands of computing have you been learning about today?

Building Blocks to E-Safety

E-Safety Tips


- Ask before sharing Always get permission from a parent or teacher before posting your animations online.
- Keep personal info private Don't include your name, address, or school in your animations or profiles.
- Use safe apps Only download apps that are trusted and approved by an adult.
- Be careful with photos Make sure you don't accidentally take or share pictures of private things while making your animations.

Useful Links





Try it at home!



Can you use an app like iMotion to create a stop-motion animation using modelling clay?

"Stop-motion is the only medium where we literally can make a toy come to life, an actual object."

